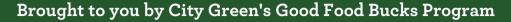
How to Become a SNAP-Authorized Farmers Market or Farmer in NJ





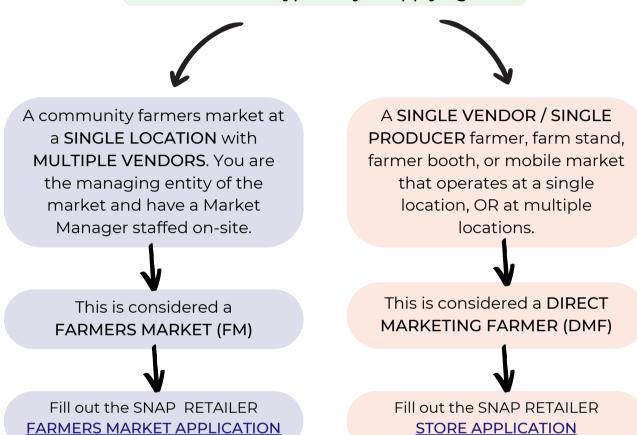
7 steps to becoming a SNAP Authorized Farm/Farmers Market

Applying to become a SNAP Authorized Retailer is a simple process that is

free to you, and can take less than 20 minutes to complete the application. Determine which application (FARMERS MARKET or STORE) you 1 should fill out using the chart on Page 2 (2 mins) Create a USDA eAuthentication account online on 2 www.eauth.usda.gov/eauth/b/usda/registration (5 mins) Gather your required documents and information listed in Step 3. 3 Complete your application online and upload any necessary documentation (15-20 mins) Receive your SNAP authorization approval and 7-digit FNS# from the USDA (45-60 days) Obtain EBT (Electronic Benefits Transfer) card-reader equipment 5 with a third-party processor (TPP) to process SNAP transactions (2-4 weeks) Start Accepting SNAP! City Green offers "SNAP at Your Farmers" Market" trainings to help farmers markets set up a token/scrip system if needed. Join City Green's Good Food Bucks SNAP Nutrition Incentive Program to DOUBLE the value of SNAP dollars at your market!

Determine which application (FARMERS MARKET or STORE) you should fill out using this flow chart (2 mins)

Which Market Type are you applying for?



Note: Community Supported Agriculture (CSA) and Food Buying Cooperative programs should fill out the **STORE APPLICATION**.



Visit www.eauth.usda.gov/eauth/b/usda/registration
Choose "Customer" as your user type and complete the registration

Gather your required documents and information and complete your application.

- Use your USDA eAuthentication account to complete the correct application type online. As of this publication, paper applications are not accepted.
 - SNAP FARMERS MARKET RETAILER APPLICATION (Farmers Markets)
 - SNAP STORE RETAILER APPLICATION (Direct Marketing Farmers)
- You will be asked to provide information about your market regarding:
 - Contact Information and Market Location
 - Market Sales (Wholesale and Retail; % of sales by food category)
 - Food Inventory (types of food available at the market)
 - Market's Operating Schedule
 - Financial Institution name and address for SNAP deposits
 - EBT Equipment Provider (if already obtained)

• EBT Equipment Fovider (if direddy obtuined)					
	Market Ownership Type:	LLCPartnershipSole ProprietorshipPrivately-Held Corporation	Nonprofit	Government- owned	
	Designated Responsible Official				
	Certification and Signature State signed by Responsible Official	ment			
	Name, address, date of birth, title email address for Responsible Of				
	Photo ID of Responsible Official				
	Social Security Card of Responsib Official	ole 🗸			
	Business license (if applicable; no required if market does not have		0	0	
	IRS 501c3 Determination Letter				
	Government Ownership Letter				

Call the SNAP Retailer Service Center:

1-877-823-4369

Farmers Markets

<u>Question-by-Question</u>
<u>Application Guide for</u>
<u>FARMERS MARKETS</u>
(from MarketLink)

<u>Application Guide for Farmers</u>
<u>Markets from the Food and</u>
<u>Nutrition Service</u>

Direct Marketing Farmers

Question-by-Question
Application Guide for
DIRECT MARKETING FARMERS
(from MarketLink)

<u>Farmers Market Legal Toolkit</u> <u>farmersmarketlegaltoolkit.org/snap</u>



Receive your SNAP authorization approval and 7-digit FNS# from the USDA (45-60 days)

Check the status of your application and documents using the eAuthentication account you created for your application
If the USDA requires any additional information, they will contact you. Provide any missing information or documents requested.
Once your SNAP certificate is received, make a copy and keep it in a safe place. Keep this certificate with you during your markets.
Mark your calendar to renew your SNAP retailer authorization in 5 years.

Obtain EBT (Electronic Benefits Transfer) card-reader equipment with a third-party processor (TPP) to process SNAP transactions (2-4 weeks)

Option 1: Apply for free EBT Equipment from the State of NJ

Option 2: Apply for free EBT Equipment from MarketLink

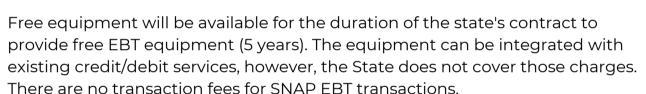
Option 3: Purchase EBT Equipment and Third-Party Processor service

Option 1: Free EBT Equipment from the State of NJ

The State of New Jersey offers Free Wireless EBT Equipment to eligible Farmers Markets and Direct Marketing Farmers. The device available is the PAX A80 POS.

Once you receive your SNAP Authorization license and FNS # from the USDA, contact DeWanda Kelley at Dewanda.Kelley@dhs.nj.gov with the following information to get started with the process:

- FNS#
- Name of Market
- Address of Market
- Contact name, phone number, and email address



Option 2: Free EBT Equipment from MarketLink

MarketLink is the National Association of Farmers Market Nutrition Program's (NAFMNP) complete solution for electronic payments at farmers markets nationwide. Through this program, SNAP, debit, and credit card payments can be accepted via wireless technology. You will need a smart device that has iOs version 11.0+ for the application to work. (This is a "Bring your own device" program.)

- Apply for the MarketLink grant program to cover the costs of a one-year subscription to the TotilPay Go app and free Bluetooth card reader.
- Complete the Novo Dia Group Merchant
 Application to set up your Totilpay Go account.
- Receive your free Bluetooth card reader and Set Up Your Total Pay Go account (including optional Credit/Debit processing).
- Start Accepting SNAP payments and start promoting your new program!





Option 3: Purchase EBT Equipment and Third-Party Processor

If you don't qualify for free equipment, or the free equipment options don't suit your needs, you'll need to purchase your own wireless EBT card reader. It's worth contacting a few different providers to see who has the service options that best suit your needs and budget.

Some of the most popular options among Good Food Bucks partners include FIS Global, PaymentSpring, TSYS, MerchantSource, and TotilPay Go. You can choose to only accept SNAP/EBT, or to also include credit/debit services in your contract.

The Farmers Market Coalition, Nutrition Incentive Hub, and FNS offer guidance and toolkits on how to select your EBT equipment:

- EBT Point of Sale Technology Overview
- Farmers Market Coalition EBT Equipment, Services, and Implementation
- Nutrition Incentive Hub EBT Technology Market Discovery
- <u>USDA SNAP/EBT List of Third Party Processors</u>



Commonly seen terminals for processing SNAP-EBT

Image sourced from the Nutrition Incentive Hub, created by Katie Myhre, Farm Direct Technology Manager with Farmers Market Coalition (FMC), and support from Joe Lesausky of Michigan Farmers Market Association (MIFMA)

Start Accepting SNAP! City Green offers "SNAP at Your Farmers Market" trainings to help you set up a token/scrip system.

Once you are authorized to take SNAP from the USDA and have your SNAP retailer certificate, FNS number, and EBT equipment in hand, you are ready to start taking SNAP as payment at your market!

Direct Marketing Farmers: You're ready to go! Let your shoppers know that you accept SNAP by posting clear, bilingual "We Welcome SNAP" signs at your tables. Make sure your cashiers know the list of SNAP eligible foods, how to process a manual voucher, and how to process and record a SNAP card transaction.

Farmers Markets: You'll need to set up a token or scrip system, and a vendor reimbursement system, to start accepting SNAP on behalf of your vendors.



Decide if you want to use a "Swipe First" or "Shop First" model.



Swipe First: Customers visit the market manager table first and swipe their SNAP card to purchase tokens or scrip representing their SNAP dollars. Tokens/scrip can be redeemed with any vendors or farmers for SNAP eligible foods. At the end of the market day, vendors get reimbursed by the market manager for any tokens/scrip received that day.



Shop First: Customers shop with vendors and farmers first and get a receipt for their SNAP eligible items. Customers bring their receipt to the market manager to pay for their items, and bring verified receipt marked as PAID back to the Vendor/Farmer. The market manager reimburses vendors for any SNAP purchases made at their booth.

- Let your Vendors know the market now accepts SNAP for SNAP-eligible items. Ensure they understand the Shop First or Swipe First model you will be using, and the manner and frequency with which they will be reimbursed. We recommend giving each vendor a "SNAP Cheat Sheet" and having a pre-season meeting.
- You're ready to go! Let your shoppers know you now accept SNAP by posting clear, bilingual "We Welcome SNAP" signs at your tables.



Join City Green's Good Food Bucks Program!



Join City Green's growing network of farmers and retailers that participate in the Good Food Bucks SNAP fruit and vegetable nutrition incentive program to DOUBLE the value of SNAP.

What is the Good Food Bucks program?

City Green's Good Food Bucks program is New Jersey's only statewide SNAP nutrition incentive program. City Green provides funding, training, and technical assistance to farmers markets, farm stands, mobile markets, CSA's, and grocery stores so NJ SNAP shoppers can double their fresh produce purchasing, while at the same time supporting the people who grow our food. Every time a customer spends \$1 of their SNAP benefits at any partner site, they receive an additional \$1 in Good Food Bucks for more locally-grown fruits and vegetables!

Who is Eligible to Join?

Any SNAP-authorized farmer, farmers market, farm stand, mobile market, CSA program, or grocery store based in New Jersey. City Green recommends operating SNAP at your market for a minimum of 6 months before joining the Good Food Bucks program. However, farms and markets currently in the process of becoming SNAP-authorized are still eligible to submit an application.

By joining the Good Food Bucks program, partners will receive:

- Funding for the Good Food Bucks SNAP nutrition incentive program, with awards up to \$5,000 for farmers and farmers markets
- Outreach and marketing support and materials
- Access to networking opportunities
- Food access trainings, webinars, and monthly newsletters
- Participation in a program that improves food affordability and accessibility in your community

Visit <u>GoodFoodBucks.com</u> to learn more!

SNAP Reference Sheet

Keep track of your SNAP/EBT authorization information here and save in a secure place for future reference.



Application Type Submitted:		
Farmers Market	Store (Direct N	larketing Farmer, CSA)
Entity Type:		
LLC, Partnership, Sole Proprietorship, or Privately- Held Corporation	Non-Profit	Government Owned
eAuthentication Account Login: _		
eAuthentication Account Passwor	rd:	
Name of Dognancible Officials		
Name of Responsible Official:		
Title:		
Email:		
Phone:		
Assigned FNS # (7 digits):		
Renewal Date (add 5 years to		
EBT Service Provider (ex. TSYS, M	erchantSource, etc.)	:
Account # or Merchant I.D. #:		
Date Service Contract Signed		
Name of EBT Device (ex. Verif		
Device Serial #:		
Customer Service Contact Inf		



goodfoodbucks.com

Brought to you by City Green's Good Food Bucks program